newsletter

Official Publication of NTWA Founded in 1991



CLUB OFFICERS

President	Bodie Pyndus
Vice President	Brian O'Donnell
Treasurer	Ed Mastin
Secretary	Andrea Maiella
Membership	Camille Watanabe
Member Recruitment	Mike McAleer
Newsletter	Andrea Maiella
Programs	Gary Vaughan
Website	Eric Roberts
Photography	Sidney Futrell

WELCOME

North Texas Woodworkers Association March 19, 2024

President Bodie Pyndus welcomed everyone, and introduced the officers.

TREASURY REPORT (\$5.075.08 current bank balance)

MEMBERSHIP

128 members.

A Membership List was passed around to alert members of any outstanding dues, or if their personal information needed to be updated.

TABLE MIXER TOPIC

What first got you interested in woodworking?

WEEKEND WORKSHOPS

The group discussed the Sharpening Workshop hosted by Gary Turman. It was very informative, lasting 6 hours! He shared a lot about chisels and iron planes, along with different techniques. Thank you, Gary!

The next Workshop will be hosted by Bill Jacobs and Joe Polich in Grape-vine, TX. They will be going over Maloof Joints.

Let us know if there are any workshops you would like to host or be a part of.

MERCHANDISE

Ed Horn shared the new NTWA Blue Chambray shirts (3oz. cotton fabric) that will be available to the members who would like to purchase one! They will be \$55.

GUESTS

We had a number of guests joining us at this month's meeting:

- Mark from Parker, TX
- Richard from Mansfield, TX
- **Amanda** from Frisco, TX
- Chris from Allen, TX
- Ron from Collinsville, TX

PLANO BURR OAK ARTIST CHALLENGE

The Quadricentennial Burr Oak tree fell in a storm in October 2023.

The city of Plano was soliciting proposals for projects, and NTWA will be the recipient of some of the wood!

Bodie will let us know when it is ready. He will be providing the wood for members to make their Beads of Courage boxes for our 2025 Box Build Challenae!



MONTHLY DRAWING

Woodcraft and Rockler donated the items for this months drawing!

PRIZES

- Canvas Chisel Tool Roll
- Benchmark 12" Ridge Rule
- 300 mm Combination Square Blade
- Taytools Bevel Setting Gauge
- 2ea 6" Cubitron Sanding Sheets
- 80, 150, 180 grit
- Mounting Template for Cabinet Knobs and Pulls
- 6ea 5/8" Ball Bearing Transfer Rollers
- 1 set Bessey F-Style Clamps
- 2 6", 2 12"
- Center/Offset Marking tool
- Router Bit Maintenance Kit



PORTABLE SAWSTOP!







*Don't forget to bring CASH to enter our monthly drawing! Remember, every ticket you buy gets you TWO CHANCES TO WIN, your ticket(s) go into the pot for that month's drawing AND they are saved to go into the pot for the big drawing for the portable Sawstop!



NTWA Newsletter is published monthly for the members of NTWA. Digital archives are available at ntwa.org.

The primary purpose of the NTWA is to promote the craft of woodworking, and assist in the improvement of the member's skills and abilities at all levels of experience. This is accomplished by seminars, workshops, demonstrations sharing of information about woodworking techniques, tools, sources for supplies, and networking with other members. Our members have a "pride of belonging" to our community.

The opinions expressed herein are those of the respective authors and do not necessarily represent the viewpoint of NTWA, its Staff or its Board of Directors, unless specifically stated as such. All content is copyrighted, and reproduction or reprinting of any of the contents without written permission of NTWA is prohibited. NTWA does not warranty or endorse any products or services advertised in this publication.


Contributions: articles, announcements, advertisements, or other materials submitted for inclusion in NTWA Newsletter should be submitted electronically via email to the managing editor. Acceptance of any submission is at the discretion of the Editor, and subject to editing for brevity or content. Anonymous letters or contributions will not be considered for publication. All submitted items must be accompanied by contact information, including the author's name, mailing address, telephone and/or email address. Illustrations should be submitted as .jpeg, .pdf, .eps or .tiff files. Photographs should be high resolution (300 dpi or better) and include a copyright release or statement of permission. Display and classified advertising will be accepted from reputable firms or individuals on a spaceavailable basis in accordance with NTWA Guidelines.

For more information: newsletter@ntwa.org

Editor.....Andrea Maiella Photography.....Sidney Futrell



























NTWA MEMBER'S MESSAGE BOARD

WE'VE GOT MERCH!



NTWA White Polo Shirts are \$38
NTWA Hats are \$23.

Pick yours up at the next meeting!

CLUB MEETINGS

April 16, 2024 7:00 pm

Tom McLaughlin: Classic Woodworking

May 21, 2024 7:00 pm

Build Challenge: Krenov Style

June 18, 2024 7:00 pm

Potluck

July 16, 2024 7:00 pm

August 20, 2024 7:00 pm





Follow the NTWA on Facebook and Instagram!





Josh McGuire carved this Pinewood Derby Car!

Monte Lee shared with us the Cutting Board he made out of Black Walnut, along with his Bread Board that was made with White Oak.

us the Cutting Black Walnut, ard that was



Gary Turman shared a 1920's Disston Double Duty Handsaw.

Phillip Weber talked about being a Beekeeper with his dad. He shared a swarm box and a super kit that he made. They have 90 hives, and hope to have 200 by end of summer!





Brian O'Donnell shared an Epoxy Repair project that he did! He also made clamp support blocks out of 2x4.

Eric Roberts crafted this 18x24 Cutting Board with Walnut, Cherry and Purple Heart.





Mikel Duke made a Monster Truck out of Padauk, Pine and Oak.

Jim and Penney Ryan designed custom Plane handles out of Maple!





Jim Cadorette shared another creative Horse box that he made as a gift!

Jay Munson made a Lazy Susan for his wife out of Black Walnut!






Susan Walters made a beautiful side table out of Mahogany, Canarywood and Maple. She also crafted her own tools! A card scraper holder and curved spokeshave out of Birch and Mahogany.











WORKSHOPS & SKILL BUILDING

Workshops & Skill Building

If you are a current NTWA member, you may sign up for one or more of the following workshops.

May-June Workshops: Skills to build an end table! Currently, they are being hosted and taught by Bodie Pyndus in the Plano area. We may add additional locations and instructors based on the demand and availability. Workshops are planned for May 19 or May 20, but additional workshops may be added based on demand.

If you have questions about the particular workshops 1-4 below, please contact Bodie Pyndus at president@ntwa. org. If you have questions about the workshop program in general, please contact Gary Vaughn at programs@ntwa.org.

Workshop #1: Joinery - Mortise & Tenon

Workshop #2: How to make tapered legs / tapered leg jig (this may be combined or separate workshops)

Workshop #3: How to make profiled edges on tops

Workshop #4: How to make decorative aprons for tables





May Build Challenge - Krenov Style

James Krenov (1920 - 2009)

Delicate curves, clean lines, hand-planed, minimally finished. Signature pieces are often cabinets on long, graceful, legs.

The Krenov School.org

The Krenov Foundation.org

The Krenov Archives.org



NTWA MEMBER PORTAL

Not Sure How To Sign-Up?

- Go to: https://ntwa.org/
- Select "Member Log in"
- Select "Register"
- Fill out your information
- Click "Register"
- Webmaster will confirm your Membership and approve your account!



STEP 1



Home Club Information	n Club Officers	Workshops And Skill Building	Newsletters	Recent Photos Login
Woodworking In N	orth Texas			Members Log In
We believe that Woodworking is serious fun. professionals, from new comers to lifelong w improve their woodworking skills. Now in our 32nd year, The North Texas Wood	oodworkers. The commo	n interest is they all want to learn more a		MONTHLY MEETINGS ARE HELD ON THE 3RD TUESDAY BEGINNING AT 7:00PM AT THE HAGGARD PARTY BARN IN PLANO
The primary purpose of the NTWA is to prom and abilities at all levels of experience. This i woodworking techniques, tools, sources for	s accomplished by semina	ars, workshops, demonstrations sharing	of information about	FOLLOW US ON SOCIAL MEDIA:
Login				
STEP 2	Usernam	e or E-mail *		
	Password	d •		
	Kee	togin Re	egister	

Register

Please note that registration is limited to paying members of NTW

STEP 3

& First	Name *		
& Last	Name *		
Œ E-m.	ail Ad <mark>d</mark> ress		
Pass	word =		
△ Con	firm Passwo	rd .	
Confir	n Password		
2 I am	a current N	TWA member	
Yes			
No Web			
f Face	book		
(insta	agram		

NTWA MEMBER'S MESSAGE BOARD

NTWA Membership Benefits

The annual dues are \$36 and entitle members to vote on all business, attend meetings, hold office, participate in the monthly drawings and receive discounts from retailers offered to members.

Membership benefits include access to our library of woodworking books and DVD's.

Education

As a member of the NTWA, you are entitled to participate in any demonstrations and instructional sessions. These sessions may be offered weekly or monthly as skill building workshops. Each monthly meeting has a session for Shop Questions as well as Tool Reviews, both provide excellent learning opportunities.

Member Discounts

Members may receive a 10% discount on select items when you show your membership card at the following shops:

Woodcraft in Plano Rockler Wood World Membership forms can be completed at any meeting, or you can download a membership form to bring to any meeting. If you have a PayPal account you can log into it and select dues@NTWA.org to forward a payment.

Make checks payable to: North Texas Woodworker's Assoc.

North Texas Woodworkers Association 8204 Strecker Ln. Plano, TX 75025



MONTHLY MEETINGS

Meetings are held monthly at 7:00 PM at Haggrard Party Barn. The meetings are on the third Tuesday of each month. These meetings consist of a show and tell of completed work, a time for socializing and networking, and a monthly presentation by guest speaker from the woodworking community as well as members. Shop Questions is the time to get your puzzling questions answered. This is followed by a Tool Review session.

Prospective members are encouraged to attend a meeting in advance of joining to see if the NTWA is a fit for them.

To find out more about our organization see our Club Information page.

Haggard Party Barn 5948 McKamy Trail, Plano TX, 75024